R&S®ZNH FULL TWO-PORT HANDHELD VECTOR NETWORK ANALYZER



Specifications



Data Sheet Version 02.01

ROHDE&SCHWARZ

Make ideas real



CONTENTS

Definitions	3
Specifications	4
Frequency	
Measurements	5
Measurement accuracy of the R&S®ZNH4/8/18	7
Effective system data of the R&S®ZNH4/8/18	
Measurement accuracy of the R&S®ZNH26	9
Effective system data of the R&S®ZNH26	10
Maximum rated input levels	10
General data	11
Options	
R&S®ZNH-K10 DC bias option	12
R&S®ZNH-K29 pulse measurements with power sensor	12
R&S®ZNH-K45 vector voltmeter option	12
R&S®ZNH-K66 wave ratios and wave quantities option	12
Ordering information	13

Definitions

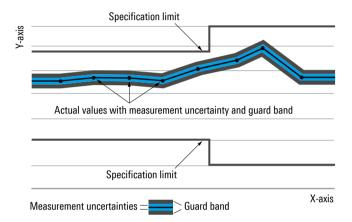
Genera

Product data applies under the following conditions:

- Three hours storage at ambient temperature followed by 30 minutes warm-up operation
- Specified environmental conditions met
- · Recommended calibration interval adhered to
- · All internal automatic adjustments performed, if applicable

Specifications with limits

Represent warranted product performance by means of a range of values for the specified parameter. These specifications are marked with limiting symbols such as $\langle , \leq , > , \geq , \pm \rangle$, or descriptions such as maximum, limit of, minimum. Compliance is ensured by testing or is derived from the design. Test limits are narrowed by guard bands to take into account measurement uncertainties, drift and aging, if applicable.



Non-traceable specifications with limits (n. trc.)

Represent product performance that is specified and tested as described under "Specifications with limits" above. However, product performance in this case cannot be warranted due to the lack of measuring equipment traceable to national metrology standards. In this case, measurements are referenced to standards used in the Rohde & Schwarz laboratories.

Specifications without limits

Represent warranted product performance for the specified parameter. These specifications are not specially marked and represent values with no or negligible deviations from the given value (e.g. dimensions or resolution of a setting parameter). Compliance is ensured by design.

Typical data (typ.)

Characterizes product performance by means of representative information for the given parameter. When marked with <, > or as a range, it represents the performance met by approximately 80 % of the instruments at production time. Otherwise, it represents the mean value.

Nominal values (nom.)

Characterize product performance by means of a representative value for the given parameter (e.g. nominal impedance). In contrast to typical data, a statistical evaluation does not take place and the parameter is not tested during production.

Measured values (meas.)

Characterize expected product performance by means of measurement results gained from individual samples.

Uncertainties

Represent limits of measurement uncertainty for a given measurand. Uncertainty is defined with a coverage factor of 2 and has been calculated in line with the rules of the Guide to the Expression of Uncertainty in Measurement (GUM), taking into account environmental conditions, aging, wear and tear.

Device settings and GUI parameters are designated with the format "parameter: value".

Non-traceable specifications with limits, typical data as well as nominal and measured values are not warranted by Rohde & Schwarz.

In line with the 3GPP/3GPP2 standard, chip rates are specified in million chips per second (Mcps), whereas bit rates and symbol rates are specified in billion bits per second (Gbps), million bits per second (Mbps), thousand bits per second (kbps), million symbols per second (Msps) or thousand symbols per second (ksps), and sample rates are specified in million samples per second (Msample/s). Gbps, Mcps, Mbps, ksps, ksps and Msample/s are not SI units.

Specifications

Frequency

Impedance		50 Ω
Test port connector	R&S®ZNH4	type N, female
	R&S®ZNH8	type N, female
	R&S®ZNH18	type N, female
	R&S®ZNH26	3.5 mm, male
Number of test ports		2
Frequency range ¹	R&S®ZNH4	30 kHz to 4 GHz
	R&S®ZNH8	30 kHz to 8 GHz
	R&S®ZNH18	30 kHz to 18 GHz
	R&S®ZNH26	30 kHz to 26.5 GHz

Reference frequency, internal		
Total reference accuracy		±(time since last adjustment × aging rate)
		+ temperature drift + calibration accuracy
Aging per year		$\pm 1 \times 10^{-6}$
Temperature drift	0 °C to +50 °C	±1 × 10 ⁻⁶
Achievable initial calibration accuracy		$\pm 5 \times 10^{-7}$

Frequency resolution		1 Hz
Number of measurement points	per trace	3 to 16001
Measurement bandwidth	1/3/10 steps	10 Hz to 100 kHz
Measurement speed	preset mode, TransNorm P1/P2, number of points: 201, IF bandwidth 100 kHz	761 μs per point

¹ Specified and typical data given in this data sheet apply to the R&S®ZNH4/8/18/26; please note their respective frequency ranges.

⁴ Rohde & Schwarz R&S®ZNH Full Two-Port Handheld Vector Network Analyzer

Measurements

Individual measurements	 reflection (S₁₁, S₂₂) transmission (S₂₁, S₁₂) one-port cable loss distance-to-fault
Measurement wizard	• distance-to-radiit

Guides the user through a sequence of individual measurements. Uses the R&S®InstrumentView PC software to configure the measurement sequence including hints displayed on the screen. R&S®InstrumentView is also used to combine the measurement results into user-configurable reports.

Test port output		
Maximum port output power	30 kHz ≤ f ≤ 300 kHz	-10 dBm (meas.)
	300 kHz ≤ f ≤ 24 GHz	0 dBm (meas.)
	24 GHz ≤ f ≤ 26.5 GHz	-5 dBm (meas.)
Leveled port output power ²	30 kHz ≤ f ≤ 300 kHz	-10 dBm to -25 dBm (nom.), in 1 dB steps
	300 kHz ≤ f ≤ 26.5 GHz	-5 dBm to -25 dBm (nom.), in 1 dB steps
Leveled port power accuracy	source power –10 dBm	
	10 MHz ≤ f < 13 GHz	1.0 dB (typ.)
	13 GHz ≤ f < 26.5 GHz	2.0 dB (typ.)
Leveled port power linearity	source power –10 dBm	
	10 MHz ≤ f < 8 GHz	0.3 dB (meas.)
	8 GHz ≤ f < 26.5 GHz	0.7 dB (meas.)

Test port input		
Measurement receiver linearity	referenced to -10 dBm, +10 dB	
	10 MHz ≤ f < 26.5 GHz	0.05 dB (meas.)
Measurement receiver power	at -10 dBm, RF attenuation 0 dB	
Measurement accuracy	10 MHz ≤ f < 26.5 GHz	0.5 dB (meas.)
Measurement receiver noise level	10 MHz ≤ f < 8 GHz	-125 dBm/Hz (meas.)
	8 GHz ≤ f < 24 GHz	-118 dBm/Hz (meas.)
	24 GHz ≤ f < 26.5 GHz	-115 dBm/Hz (meas.)
Measurement receiver RF attenuation		0 dB to 15 dB, in 5 dB steps
Measurement receiver maximum linear input level	RF attenuation 0 dB	+10 dBm (nom.)

Dynamic range ³		
	30 kHz ≤ f < 10 MHz	> 73 dB, 87 dB (typ.)
	10 MHz ≤ f < 8 GHz	> 90 dB, 100 dB (typ.)
	8 GHz ≤ f < 18 GHz	> 80 dB, 88 dB (typ.)
	18 GHz ≤ f < 20 GHz	> 75 dB, 90 dB (typ.)
	20 GHz ≤ f < 26 GHz	> 70 dB, 81 dB (typ.)
	26 GHz ≤ f < 26.5 GHz	> 68 dB, 83 dB (typ.)

 $^{^{2}\,\,}$ For S-parameter measurements leveled port power range is recommended.

The dynamic range is defined as the difference between maximum source power and the RMS value of the data trace of the transmission magnitude, which is produced by noise and crosstalk with the test ports short-circuited. The specification applies at 300 Hz IF bandwidth, without system error correction.

Trace stability		
Trace noise magnitude (RMS)	maximum port output power, IF bandwidth = 1 kHz, 0 dB reflection,	
	port terminated with short standard	
	30 kHz ≤ f < 8 GHz	< 0.003 dB, 0.0015 dB (typ.)
	8 GHz ≤ f < 15 GHz	< 0.004 dB, 0.0020 dB (typ.)
	15 GHz ≤ f < 26.5 GHz	< 0.006 dB, 0.0040 dB (typ.)
Trace noise phase (RMS)	maximum port output power, IF bandwidth = 1 kHz, 0 dB reflection,	
, , ,	port terminated with short standard	
	30 kHz ≤ f < 8 GHz	< 0.05°, 0.015° (typ.)
	8 GHz ≤ f < 26.5 GHz	< 0.06°, 0.025° (typ.)
Temperature dependence	at 0 dB reflection	
	30 kHz ≤ f < 26.5 GHz	
	magnitude	0.04 dB/K (meas.)
	phase	0.2°/K (meas.)

Reflection and transmission n	neasurements	
Trace modes		clear/write, average, interference suppression
Result format		dB magnitude, phase, unwrapped phase Smith, linear magnitude, real, imaginary, SWR, polar, group delay
Measurement range		-120 dB to +30 dB
db magnitude		
Range	selectable	1/2/3/5/10/20/30/50/100/120/130/150 dB
Resolution		0.01 dB
Linear magnitude		
Range	selectable	0 to 0.2, 0.5, 1, 2, 5, 10, 20, 50, 100, 200
Resolution		0.01
SWR		
Range	selectable	1 to 1.1, 1.5, 2, 3, 6, 11, 21 or 71
Resolution		0.01
Phase		
Range	selectable	90/180/360/1000° to 100000°, in 1/2/5 steps
Resolution		0.01°
Smith, polar	·	
Range		1
Resolution		0.01

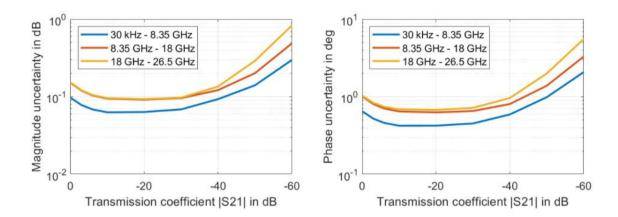
One-port cable loss measurement		
Result format		magnitude
Range	selectable	1/2/5/10/20/50/100 dB
Resolution		0.01 dB

Distance-to-fault analysis		
Result formats		return loss, SWR, split screen DTF and
		SWR, split screen DTF and return loss
Return loss		
Range		1/2/3/5/10/20/30/50/100/120/130/150 dB
Resolution		0.01 dB
VSWR		
Range	selectable	1 to 1.1, 1.5, 2, 3, 6, 11, 21 or 71
Fault resolution		(1.5 m × 10 ⁸ × velocity factor / span)
Maximum cable length	depending on cable loss	1500 m (nom.)

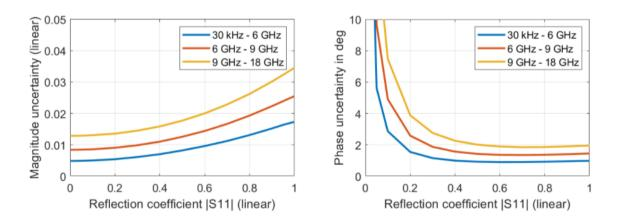
Trigger			
Trigger source		free run, external	
Input port		BNC	
External trigger level threshold	low → high transition	2.4 V	
	high \rightarrow low transition	0.7 V	
	maximum	3.0 V	

Measurement accuracy of the R&S®ZNH4/8/18

This data is valid between +18 °C and +28 °C, provided the temperature has not varied by more than 1 °C since calibration. Validity of the data is conditional on the use of an R&S®ZN-Z170 calibration kit and TOSM/SOLT calibration. This calibration kit is used to achieve the effective system data specified below. Frequency points, measurement bandwidth and sweep time have to be identical for measurement and calibration (no interpolation allowed).



Transmission uncertainty, measurement bandwidth of 100 Hz, nominal source power of -10 dBm and a coverage factor of k = 1 (67 % confidence interval)



Reflection uncertainty, measurement bandwidth of 10 Hz, nominal source power of -10 dBm and a coverage factor of k = 1 (67 % confidence interval)

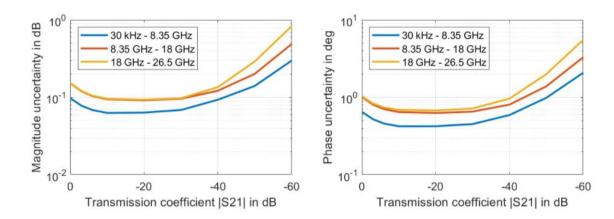
Effective system data of the R&S®ZNH4/8/18

This data is valid between +18 °C and +28 °C, provided the temperature has not varied by more than 1 °C since calibration. Validity of the data is conditional on the use of an R&S $^{\circ}$ ZN-Z170 calibration kit and TOSM/SOLT calibration. This calibration kit is used to achieve the effective system data specified below. Frequency points, measurement bandwidth and sweep time have to be identical for measurement and calibration (no interpolation allowed). This data is valid for a coverage factor of k = 1 (67% confidence interval).

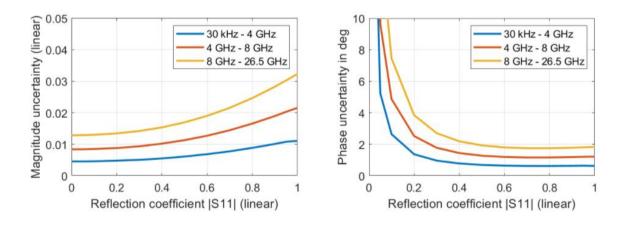
Effective system data in dB using R&S®ZN-Z170	to 6 GHz	to 9 GHz	to 18 GHz
Directivity	48	45	41
Source match	38	35	32
Reflection tracking	0.1	0.15	0.2
Load match	47	41	38
Transmission tracking	0.02	0.02	0.04

Measurement accuracy of the R&S®ZNH26

This data is valid between +18 °C and +28 °C, provided the temperature has not varied by more than 1 °C since calibration. Validity of the data is conditional on the use of an R&S®ZN-Z135 calibration kit and TOSM/SOLT calibration. This calibration kit is used to achieve the effective system data specified below. Frequency points, measurement bandwidth and sweep time have to be identical for measurement and calibration (no interpolation allowed).



Transmission uncertainty, measurement bandwidth of 100 Hz, nominal source power of -10 dBm and a coverage factor of k = 1 (67 % confidence interval)



Reflection uncertainty, measurement bandwidth of 10 Hz, nominal source power of -10 dBm and a coverage factor of k = 1 (67 % confidence interval)

Effective system data of the R&S®ZNH26

This data is valid between +18 °C and +28 °C, provided the temperature has not varied by more than 1 °C since calibration. Validity of the data is conditional on the use of an R&S®ZN-Z135 calibration kit and TOSM/SOLT calibration. This calibration kit is used to achieve the effective system data specified below. Frequency points, measurement bandwidth and sweep time have to be identical for measurement and calibration (no interpolation allowed). This data is valid for a coverage factor of k = 1 (67% confidence interval).

Effective system data (dB) using R&S®ZN-Z135	to 4 GHz	to 8 GHz	to 26.5 GHz
Directivity	48	44	41
Source match	42	36	33
Reflection tracking	0.05	0.11	0.16
Load match	48	42	38
Transmission tracking	0.01	0.015	0.035

Maximum rated input levels

DC voltage		50 V
CW RF power	port 1	23 dBm (= 0.2 W)
	port 2	23 dBm (= 0.2 W)

General data

Languages		Chinese, Chinese Traditional, English, French German, Italian, Hungarian, Japanese, Korean, Portuguese, Russian, Spanish
Remote control		
Command set		SCPI 1997.0
LAN interface		10/100BASE-T, RJ-45
USB		mini B plug, version 2.0
Display	resolution	WVGA, 800 x 480 pixel
Audio	speaker	internal, external headphone supported
USB interface		2 x type A plug, version 2.0
Mass memory		USB flash drive/microSD card (not supplied)
		size ≤ 32 Gbyte, USB version 1.1 or 2.0
Data storage	internal	> 160 instrument settings and traces
J	on USB flash drive or microSD card, ≥ 1 Gbyte	> 10000 instrument settings and traces
Temperature	operating temperature range	−10 °C to +55 °C
. p	storage temperature range	-40 °C to +70 °C
	battery charging mode	0 °C to +40 °C
Climatic loading	relative humidity	+25 °C/+55 °C at 95 % relative humidity,
Omnado loadilig	Totalive Humblity	in line with EN 60068-2-30
	protection class	IP51
Machaniaal registeres	protection class	IF31
Mechanical resistance	sinussidal	in line with EN 60069 2.6
Vibration	sinusoidal	in line with EN 60068-2-6,
		MIL-PRF-28800F Class 2
	random	in line with EN 60068-2-64,
		MIL-PRF-28800F Class 2
Shock		40 g shock spectrum,
		in line with MIL-STD-810G, method 516.6,
		procedure I, MIL-PRF-28800F
Power supply		
R&S®HA-Z301 AC power supply	primary	100 V to 240 V AC, 50 Hz/60 Hz,
		1.0 A to 0.5 A
	secondary	15 V, 2.67 A, max. 40 W
	Cocondary	13 V, 2.07 A, 111ax. 40 W
	· · · · · · · · · · · · · · · · · · ·	-30 °C to +60 °C
	operating temperature range	−30 °C to +60 °C
	operating temperature range storage temperature range	-30 °C to +60 °C -40 °C to +85 °C
External DC voltage	operating temperature range	-30 °C to +60 °C -40 °C to +85 °C CE, UL, PSE, TUV
	operating temperature range storage temperature range	-30 °C to +60 °C -40 °C to +85 °C CE, UL, PSE, TUV 14.65 V to 15.45 V
External DC voltage Battery Canacity	operating temperature range storage temperature range test mark	-30 °C to +60 °C -40 °C to +85 °C CE, UL, PSE, TUV 14.65 V to 15.45 V lithium-ion battery
_	operating temperature range storage temperature range test mark R&S®HA-Z306 version E	-30 °C to +60 °C -40 °C to +85 °C CE, UL, PSE, TUV 14.65 V to 15.45 V lithium-ion battery 72 Wh
Battery Capacity	operating temperature range storage temperature range test mark R&S®HA-Z306 version E R&S®HA-Z306 version F and above	-30 °C to +60 °C -40 °C to +85 °C CE, UL, PSE, TUV 14.65 V to 15.45 V lithium-ion battery 72 Wh 74.5 Wh
Battery	operating temperature range storage temperature range test mark R&S®HA-Z306 version E R&S®HA-Z306 version F and above R&S®HA-Z306 version E	-30 °C to +60 °C -40 °C to +85 °C CE, UL, PSE, TUV 14.65 V to 15.45 V lithium-ion battery 72 Wh 74.5 Wh 11.25 V (nom.)
Battery Capacity Voltage	operating temperature range storage temperature range test mark R&S®HA-Z306 version E R&S®HA-Z306 version F and above R&S®HA-Z306 version E R&S®HA-Z306 version F and above	-30 °C to +60 °C -40 °C to +85 °C CE, UL, PSE, TUV 14.65 V to 15.45 V lithium-ion battery 72 Wh 74.5 Wh 11.25 V (nom.) 10.8 V (nom.)
Battery Capacity Voltage Operating time with new, fully charged battery	operating temperature range storage temperature range test mark R&S®HA-Z306 version E R&S®HA-Z306 version F and above R&S®HA-Z306 version E R&S®HA-Z306 version F and above R&S®HA-Z306 version F and above	-30 °C to +60 °C -40 °C to +85 °C CE, UL, PSE, TUV 14.65 V to 15.45 V lithium-ion battery 72 Wh 74.5 Wh 11.25 V (nom.) 10.8 V (nom.)
Battery Capacity Voltage Operating time with new,	operating temperature range storage temperature range test mark R&S®HA-Z306 version E R&S®HA-Z306 version F and above R&S®HA-Z306 version E R&S®HA-Z306 version F and above	-30 °C to +60 °C -40 °C to +85 °C CE, UL, PSE, TUV 14.65 V to 15.45 V lithium-ion battery 72 Wh 74.5 Wh 11.25 V (nom.) 10.8 V (nom.) 4 h
Battery Capacity Voltage Operating time with new, fully charged battery Charging time	operating temperature range storage temperature range test mark R&S®HA-Z306 version E R&S®HA-Z306 version F and above R&S®HA-Z306 version E R&S®HA-Z306 version F and above	-30 °C to +60 °C -40 °C to +85 °C CE, UL, PSE, TUV 14.65 V to 15.45 V lithium-ion battery 72 Wh 74.5 Wh 11.25 V (nom.) 10.8 V (nom.) 4 h 3 h
Battery Capacity Voltage Operating time with new, fully charged battery	operating temperature range storage temperature range test mark R&S®HA-Z306 version E R&S®HA-Z306 version F and above R&S®HA-Z306 version E R&S®HA-Z306 version F and above	-30 °C to +60 °C -40 °C to +85 °C CE, UL, PSE, TUV 14.65 V to 15.45 V lithium-ion battery 72 Wh 74.5 Wh 11.25 V (nom.) 10.8 V (nom.) 4 h 3 h 5 h > 75 % or more of its initial capacity after
Battery Capacity Voltage Operating time with new, fully charged battery Charging time	operating temperature range storage temperature range test mark R&S®HA-Z306 version E R&S®HA-Z306 version F and above R&S®HA-Z306 version E R&S®HA-Z306 version F and above	-30 °C to +60 °C -40 °C to +85 °C CE, UL, PSE, TUV 14.65 V to 15.45 V lithium-ion battery 72 Wh 74.5 Wh 11.25 V (nom.) 10.8 V (nom.) 4 h 3 h 5 h > 75 % or more of its initial capacity after 300 charge/discharge cycles
Battery Capacity Voltage Operating time with new, fully charged battery Charging time Life time Power consumption	operating temperature range storage temperature range test mark R&S®HA-Z306 version E R&S®HA-Z306 version F and above R&S®HA-Z306 version E R&S®HA-Z306 version F and above	-30 °C to +60 °C -40 °C to +85 °C CE, UL, PSE, TUV 14.65 V to 15.45 V lithium-ion battery 72 Wh 74.5 Wh 11.25 V (nom.) 10.8 V (nom.) 4 h 3 h 5 h > 75 % or more of its initial capacity after 300 charge/discharge cycles 18.5 W (meas.)
Battery Capacity Voltage Operating time with new, fully charged battery Charging time Life time Power consumption	operating temperature range storage temperature range test mark R&S®HA-Z306 version E R&S®HA-Z306 version F and above R&S®HA-Z306 version E R&S®HA-Z306 version F and above	-30 °C to +60 °C -40 °C to +85 °C CE, UL, PSE, TUV 14.65 V to 15.45 V lithium-ion battery 72 Wh 74.5 Wh 11.25 V (nom.) 10.8 V (nom.) 4 h 3 h 5 h > 75 % or more of its initial capacity after 300 charge/discharge cycles 18.5 W (meas.) IEC 61010-1, EN 61010-1,
Battery Capacity Voltage Operating time with new, fully charged battery Charging time Life time Power consumption	operating temperature range storage temperature range test mark R&S®HA-Z306 version E R&S®HA-Z306 version F and above R&S®HA-Z306 version E R&S®HA-Z306 version F and above	-30 °C to +60 °C -40 °C to +85 °C CE, UL, PSE, TUV 14.65 V to 15.45 V lithium-ion battery 72 Wh 74.5 Wh 11.25 V (nom.) 10.8 V (nom.) 4 h 3 h 5 h > 75 % or more of its initial capacity after 300 charge/discharge cycles 18.5 W (meas.) IEC 61010-1, EN 61010-1, UL 61010-1 (third edition),
Battery Capacity Voltage Operating time with new, fully charged battery Charging time Life time Power consumption	operating temperature range storage temperature range test mark R&S®HA-Z306 version E R&S®HA-Z306 version F and above R&S®HA-Z306 version E R&S®HA-Z306 version F and above	-30 °C to +60 °C -40 °C to +85 °C CE, UL, PSE, TUV 14.65 V to 15.45 V lithium-ion battery 72 Wh 74.5 Wh 11.25 V (nom.) 10.8 V (nom.) 4 h 3 h 5 h > 75 % or more of its initial capacity after 300 charge/discharge cycles 18.5 W (meas.) IEC 61010-1, EN 61010-1, UL 61010-1 (third edition), CAN/CSA-C22.2 No. 61010-1-12
Battery Capacity Voltage Operating time with new, fully charged battery Charging time Life time Power consumption	operating temperature range storage temperature range test mark R&S®HA-Z306 version E R&S®HA-Z306 version F and above R&S®HA-Z306 version E R&S®HA-Z306 version F and above	-30 °C to +60 °C -40 °C to +85 °C CE, UL, PSE, TUV 14.65 V to 15.45 V lithium-ion battery 72 Wh 74.5 Wh 11.25 V (nom.) 10.8 V (nom.) 4 h 3 h 5 h > 75 % or more of its initial capacity after 300 charge/discharge cycles 18.5 W (meas.) IEC 61010-1, EN 61010-1, UL 61010-1 (third edition),
Battery Capacity Voltage Operating time with new, fully charged battery Charging time Life time Power consumption Safety	operating temperature range storage temperature range test mark R&S®HA-Z306 version E R&S®HA-Z306 version F and above R&S®HA-Z306 version E R&S®HA-Z306 version F and above	-30 °C to +60 °C -40 °C to +85 °C CE, UL, PSE, TUV 14.65 V to 15.45 V lithium-ion battery 72 Wh 74.5 Wh 11.25 V (nom.) 10.8 V (nom.) 4 h 3 h 5 h > 75 % or more of its initial capacity after 300 charge/discharge cycles 18.5 W (meas.) IEC 61010-1, EN 61010-1, UL 61010-1 (third edition), CAN/CSA-C22.2 No. 61010-1-12
Battery Capacity Voltage Operating time with new, fully charged battery Charging time Life time Power consumption Safety Test mark	operating temperature range storage temperature range test mark R&S®HA-Z306 version E R&S®HA-Z306 version F and above R&S®HA-Z306 version E R&S®HA-Z306 version F and above R&S®HA-Z306 version E R&S®HA-Z306 version F and above	-30 °C to +60 °C -40 °C to +85 °C CE, UL, PSE, TUV 14.65 V to 15.45 V lithium-ion battery 72 Wh 74.5 Wh 11.25 V (nom.) 10.8 V (nom.) 4 h 3 h 5 h > 75 % or more of its initial capacity after 300 charge/discharge cycles 18.5 W (meas.) IEC 61010-1, EN 61010-1, UL 61010-1 (third edition), CAN/CSA-C22.2 No. 61010-1-12 VDE, cCSAus, KC
Battery Capacity Voltage Operating time with new, fully charged battery Charging time Life time Power consumption Safety Test mark	operating temperature range storage temperature range test mark R&S®HA-Z306 version E R&S®HA-Z306 version F and above R&S®HA-Z306 version E R&S®HA-Z306 version F and above R&S®HA-Z308 instrument switched off for charge with R&S®HA-Z303 battery charger instrument switched on charging cycles in line with EMC Directive 2014/30/EU	-30 °C to +60 °C -40 °C to +85 °C CE, UL, PSE, TUV 14.65 V to 15.45 V lithium-ion battery 72 Wh 74.5 Wh 11.25 V (nom.) 10.8 V (nom.) 4 h 3 h 5 h > 75 % or more of its initial capacity after 300 charge/discharge cycles 18.5 W (meas.) IEC 61010-1, EN 61010-1, UL 61010-1 (third edition), CAN/CSA-C22.2 No. 61010-1-12 VDE, cCSAus, KC • EN 61326-1
Battery Capacity Voltage Operating time with new, fully charged battery Charging time Life time Power consumption Safety Test mark	operating temperature range storage temperature range test mark R&S®HA-Z306 version E R&S®HA-Z306 version F and above R&S®HA-Z306 version E R&S®HA-Z306 version F and above R&S®HA-Z308 instrument switched off for charge with R&S®HA-Z303 battery charger instrument switched on charging cycles in line with EMC Directive 2014/30/EU	-30 °C to +60 °C -40 °C to +85 °C CE, UL, PSE, TUV 14.65 V to 15.45 V lithium-ion battery 72 Wh 74.5 Wh 11.25 V (nom.) 10.8 V (nom.) 4 h 3 h 5 h > 75 % or more of its initial capacity after 300 charge/discharge cycles 18.5 W (meas.) IEC 61010-1, EN 61010-1, UL 61010-1 (third edition), CAN/CSA-C22.2 No. 61010-1-12 VDE, cCSAus, KC • EN 61326-1 • EN 61326-1 table 2 (immunity, industrial)
Battery Capacity Voltage Operating time with new, fully charged battery Charging time Life time Power consumption Safety Test mark	operating temperature range storage temperature range test mark R&S®HA-Z306 version E R&S®HA-Z306 version F and above R&S®HA-Z306 version E R&S®HA-Z306 version F and above R&S®HA-Z308 instrument switched off for charge with R&S®HA-Z303 battery charger instrument switched on charging cycles in line with EMC Directive 2014/30/EU	-30 °C to +60 °C -40 °C to +85 °C CE, UL, PSE, TUV 14.65 V to 15.45 V lithium-ion battery 72 Wh 74.5 Wh 11.25 V (nom.) 10.8 V (nom.) 4 h 3 h 5 h > 75 % or more of its initial capacity after 300 charge/discharge cycles 18.5 W (meas.) IEC 61010-1, EN 61010-1, UL 61010-1 (third edition), CAN/CSA-C22.2 No. 61010-1-12 VDE, cCSAus, KC • EN 61326-1 • EN 61326-1 table 2 (immunity, industrial) • CISPR 11/EN 55011/Group 1
Battery Capacity Voltage Operating time with new, fully charged battery Charging time Life time Power consumption Safety Test mark EMC	operating temperature range storage temperature range test mark R&S®HA-Z306 version E R&S®HA-Z306 version F and above R&S®HA-Z306 version F R&S®HA-Z306 version F R&S®HA-Z306 version F and above R&S®HA-Z306 version F and above R&S®HA-Z306 instrument switched off for charge with R&S®HA-Z303 battery charger instrument switched on charging cycles in line with EMC Directive 2014/30/EU including	-30 °C to +60 °C -40 °C to +85 °C CE, UL, PSE, TUV 14.65 V to 15.45 V lithium-ion battery 72 Wh 74.5 Wh 11.25 V (nom.) 10.8 V (nom.) 4 h 3 h 5 h > 75 % or more of its initial capacity after 300 charge/discharge cycles 18.5 W (meas.) IEC 61010-1, EN 61010-1, UL 61010-1 (third edition), CAN/CSA-C22.2 No. 61010-1-12 VDE, cCSAus, KC • EN 61326-1 • EN 61326-1 table 2 (immunity, industrial) • CISPR 11/EN 55011/Group 1 Class B (emission)
Battery Capacity Voltage Operating time with new, fully charged battery Charging time Life time Power consumption Safety Test mark	operating temperature range storage temperature range test mark R&S®HA-Z306 version E R&S®HA-Z306 version F and above R&S®HA-Z306 version E R&S®HA-Z306 version F and above R&S®HA-Z308 instrument switched off for charge with R&S®HA-Z303 battery charger instrument switched on charging cycles in line with EMC Directive 2014/30/EU	-30 °C to +60 °C -40 °C to +85 °C CE, UL, PSE, TUV 14.65 V to 15.45 V lithium-ion battery 72 Wh 74.5 Wh 11.25 V (nom.) 10.8 V (nom.) 4 h 3 h 5 h > 75 % or more of its initial capacity after 300 charge/discharge cycles 18.5 W (meas.) IEC 61010-1, EN 61010-1, UL 61010-1 (third edition), CAN/CSA-C22.2 No. 61010-1-12 VDE, cCSAus, KC • EN 61326-1 • EN 61326-1 • EN 61326-1 table 2 (immunity, industrial) • CISPR 11/EN 55011/Group 1 Class B (emission) 202 mm × 294 mm × 76 mm
Battery Capacity Voltage Operating time with new, fully charged battery Charging time Life time Power consumption Safety Test mark EMC	operating temperature range storage temperature range test mark R&S®HA-Z306 version E R&S®HA-Z306 version F and above R&S®HA-Z306 version F R&S®HA-Z306 version F R&S®HA-Z306 version F and above R&S®HA-Z306 version F and above R&S®HA-Z306 instrument switched off for charge with R&S®HA-Z303 battery charger instrument switched on charging cycles in line with EMC Directive 2014/30/EU including	-30 °C to +60 °C -40 °C to +85 °C CE, UL, PSE, TUV 14.65 V to 15.45 V lithium-ion battery 72 Wh 74.5 Wh 11.25 V (nom.) 10.8 V (nom.) 4 h 3 h 5 h > 75 % or more of its initial capacity after 300 charge/discharge cycles 18.5 W (meas.) IEC 61010-1, EN 61010-1, UL 61010-1 (third edition), CAN/CSA-C22.2 No. 61010-1-12 VDE, cCSAus, KC • EN 61326-1 • EN 61326-1 table 2 (immunity, industrial) • CISPR 11/EN 55011/Group 1 Class B (emission)

Options

R&S®ZNH-K10 DC bias option

DC bias		
Output port		BNC
Output voltage	mode: internal	+2 V to +32 V in 0.1 V steps (nom.)
Accuracy	< +3 V	< 1 V (nom.)
	≥ +3 V	< 0.5 V (nom.)
Maximum output power	mode: internal	
	operated with battery	7 W
	operated with AC mains	7 W
Maximum continuous output current	mode: internal	650 mA

R&S®ZNH-K29 pulse measurements with power sensor

In combination with one of the power sensors R&S®NRP-Z81, R&S®NRP-Z85 or R&S®NRP-Z86, the R&S®ZNH4/-ZNH8/-ZNH18/-ZNH26 supports measurements on pulsed signals ⁴. The achievable RF performance is documented in the data sheet specifications of the R&S®NRP-Z81/-Z85/-Z86 power sensors. The list below shows which measurements are supported by the R&S®ZNH-K29.

Measurements	R&S®ZNH-K29
Pulse power parameters	•
Peak power	•
Pulse top power	•
Average power	•
Base power	•
Minimum power	•
Positive overshoot	•
Negative overshoot	•
Pulse timing parameters	•
Pulse duration	•
Pulse period	•
Pulse start/stop time	•
Rise/fall time	•
Duty cycle	•

R&S®ZNH-K45 vector voltmeter option

Reflection measurement				
Result formats	mode: vector voltmeter	magnitude + phase		
Display range		approx. 1 dB to 150 dB		
Transmission measurement				
Result formats	mode: vector voltmeter	magnitude + phase		
Display range		approx. 1 dB to 150 dB		

R&S®ZNH-K66 wave ratios and wave quantities option

Wave quantity measurements	selectable	 transmitted wave measurement at port 1 (a₁) received wave measurement at port 1 (b₁) transmitted wave measurement at port 2 (a₂) received wave measurement at port 2 (b₂)
Wave ratio measurements	selectable	 complex ratio of any transmitted or received wave quantities any ratio combination possible
Source port	selectable	port 1port 2source off

⁴ The R&S®NRP-Z8x power sensors are supported by instruments with serial number ≥ 105000. For instruments with serial number < 121000, the R&S®FSH-Z129 adapter cable is required in addition.</p>

Ordering information

Designation	Туре	Frequency range	Order-No.
Base kit	D 0 0 0 7 1 1 1 1		4004 4044 6 1
Handheld vector network analyzer, two ports, 4 GHz, type N	R&S®ZNH4		1321.1611.04
Handheld vector network analyzer, two ports, 8 GHz, type N	R&S®ZNH8		1321.1611.08
Handheld vector network analyzer, two ports, 18 GHz, type N	R&S [®] ZNH18 R&S [®] ZNH26		1321.1611.18
Handheld vector network analyzer, two ports, 26 GHz, PC 3.5mm	R&S°ZNHZ6		1321.1611.26
Accessories supplied Lithium-ion battery pack, USB cable, AC power supply with country	specific adapters for E	EU, GB, US, AUS, CH, g	getting started
manual, side strap			
Software options	R&S®ZNH-K9		1334.6800.02
Power sensor support	R&S®ZNH-K10		1334.6800.02
DC bias variable voltage source Pulse measurements with power sensor	R&S®ZNH-K10		1334.6823.02
Vector voltmeter	R&S®ZNH-K45		1334.6852.02
Wave ratios and wave quantities	R&S®ZNH-K45		1334.6869.02
Calibration and verification	Kas Zinh-Koo		1334.0009.02
Calibration kit, 50 Ω	R&S®ZCAN	0 Hz to 3 GHz	0800.8515.52
Calibration kit, 75 Ω	R&S®ZCAN	0 Hz to 3 GHz	0800.8515.72
Calibration kit, 50 Ω (combined open/short)	R&S®FSH-Z28	0 Hz to 8 GHz	1300.7810.03
Calibration kit, 50 Ω (combined open/short)	R&S®FSH-Z29	0 Hz to 3.6 GHz	1300.7510.03
Calibration kit, 3.5 mm	R&S®ZN-Z235	0 Hz to 26.5 GHz	1336.8500.02
(open/short/match/through male and female each)	1.55 = 1.1 = 1.50	3	.555.5555.52
Calibration kit	R&S®ZN-Z103	2 MHz to 4 GHz	1321.1828.02
Calibration kit	R&S®ZN-Z103	1 MHz to 6 GHz	1321.1828.12
Calibration kit, 3.5 mm (m)	R&S®ZN-Z135	0 Hz to 26.5 GHz	1328.8157.02
incl. DCV data on CD	R&S®ZN-Z135	0 Hz to 26.5 GHz	1328.8157.12
incl. accredited calibration	R&S®ZN-Z135	0 Hz to 26.5 GHz	1328.8157.22
Calibration kit, 3.5 mm (f)	R&S®ZN-Z135	0 Hz to 26.5 GHz	1328.8157.03
incl. DCV data on CD	R&S®ZN-Z135	0 Hz to 26.5 GHz	1328.8157.13
incl. accredited calibration	R&S®ZN-Z135	0 Hz to 26.5 GHz	1328.8157.23
Calibration kit, type N (m)	R&S®ZN-Z170	0 Hz to 18 GHz	1328.8163.02
incl. DCV data on CD	R&S®ZN-Z170	0 Hz to 18 GHz	1328.8163.12
incl. accredited calibration	R&S®ZN-Z170	0 Hz to 18 GHz	1328.8163.22
Calibration kit, type N (f)	R&S®ZN-Z170	0 Hz to 18 GHz	1328.8163.03
incl. DCV data on CD	R&S®ZN-Z170	0 Hz to 18 GHz	1328.8163.13
incl. accredited calibration	R&S®ZN-Z170	0 Hz to 18 GHz	1328.8163.23
Test port cable, 3.5 mm (f) to 3.5 mm (m), length: 635 mm	R&S®ZV-Z93	0 Hz to 26.5 GHz	1301.7595.25
Test port cable, 3.5 mm (f) to 3.5 mm (m), length: 965 mm	R&S®ZV-Z93	0 Hz to 26.5 GHz	1301.7595.38
Test port cable, type N (m) to type N (m), length: 610 mm	R&S®ZV-Z191	0 Hz to 18 GHz	1306.4507.24
Test port cable, type N (m) to type N (m), length: 914 mm	R&S®ZV-Z191	0 Hz to 18 GHz	1306.4507.36
Test port cable, type N (m) to 3.5 mm (m), length: 610 mm	R&S®ZV-Z192	0 Hz to 18 GHz	1306.4513.24
Test port cable, type N (m) to 3.5 mm (m), length: 914 mm	R&S®ZV-Z192	0 Hz to 18 GHz	1306.4513.36
Test port cable, 3.5 mm (f) to 3.5 mm (m), length: 610 mm	R&S®ZV-Z193	0 Hz to 26.5 GHz	1306.4520.24
Test port cable, 3.5 mm (f) to 3.5 mm (m), length: 914 mm	R&S®ZV-Z193	0 Hz to 26.5 GHz	1306.4520.36
Test port cable, 3.5 mm (f) to 3.5 mm (m), length: 1524 mm	R&S®ZV-Z193	0 Hz to 26.5 GHz	1306.4520.60
Test port cable, 2.92 mm (f) to 2.92 mm (m), length: 635 mm	R&S®ZV-Z95	0 Hz to 40 GHz	1301.7608.25
Test port cable, 2.92 mm (f) to 2.92 mm (m), length: 965 mm	R&S®ZV-Z95	0 Hz to 40 GHz	1301.7608.38
Test port cable, 2.92 mm (f) to 2.92 mm (m), length: 610 mm	R&S®ZV-Z195	0 Hz to 40 GHz	1306.4536.24
Test port cable, 2.92 mm (f) to 2.92 mm (m), length: 914 mm Power sensors supported by R&S®ZNH-K9 (for average power i	R&S®ZV-Z195	0 Hz to 40 GHz	1306.4536.36
R&S [®] ZNH-K29 (for pulse measurement)	measurement, and w	nuebanu power senso	is supported by
Directional power sensor	R&S®FSH-Z14	25 MHz to 1 GHz	1120.6001.02
Directional power sensor	R&S®FSH-Z44	200 MHz to 4 GHz	1165.2305.02
Universal power sensor, 100 mW, two-path	R&S®NRP-Z211	10 MHz to 8 GHz	1417.0409.02
Universal power sensor, 100 mW, two-path	R&S®NRP-Z221	10 MHz to 18 GHz	1417.0309.02
Wideband power sensor, 100 mW	R&S®NRP-Z81	50 MHz to 18 GHz	1137.9009.02
Wideband power sensor, 100 mW (2.92 mm)	R&S®NRP-Z85	50 MHz to 40 GHz	1411.7501.02
Wideband power sensor, 100 mW (2.40 mm)	R&S®NRP-Z86	50 MHz to 40 GHz	1417.0109.40
Wideband power sensor, 100 mW (2.40 mm)	R&S®NRP-Z86	50 MHz to 44 GHz	1417.0109.44
Three-path diode power sensors, 100 pW to 200 mW	R&S®NRP8S	10 MHz to 8 GHz	1419.0006.02
Three-path diode power sensors, 100 pW to 200 mW	R&S®NRP18S	10 MHz to 18 GHz	1419.0029.02
Three-path diode power sensors, 100 pW to 200 mW	R&S®NRP33S	10 MHz to 33 GHz	1419.0064.02
Three-path diode power sensors, 100 pW to 200 mW	R&S®NRP40S	50 MHz to 40 GHz	1419.0041.02
Three-path diode power sensors, 100 pW to 200 mW	R&S®NRP50S	50 MHz to 50 GHz	1419.0087.02

Thermal neuron 200 - W. (- 400 W.	DO CRADDAST	0.11-1-40.011	4404 0445 00
Thermal power sensor, 300 nW to 100 mW	R&S®NRP18T R&S®NRP33T	0 Hz to 18 GHz 0 Hz to 33 GHz	1424.6115.02
Thermal power sensor, 300 nW to 100 mW Thermal power sensor, 300 nW to 100 mW	R&S®NRP331	0 Hz to 33 GHz	1424.6138.02 1424.6150.02
Thermal power sensor, 300 nW to 100 mW Thermal power sensor, 300 nW to 100 mW	R&S®NRP50T	0 Hz to 50 GHz	1424.6173.02
	R&S®NRP67T		
Thermal power sensor, 300 nW to 100 mW	R&S®NRP90T	0 Hz to 67 GHz	1424.6196.02
Thermal power sensor, 300 nW to 100 mW		0 Hz to 90 GHz	1424.6473.02
Thermal power sensor, 300 nW to 100 mW	R&S®NRP110T	0 Hz to 110 GHz	1424.6215.02
Average power sensors, 100 pW to 200 mW	R&S®NRP6A	8 kHz to 6 GHz	1424.6796.02
Average power sensors, 100 pW to 200 mW	R&S®NRP18A	8 kHz to 18 GHz	1424.6815.02
R&S®FSH-Zxx power sensors require the following adapter call USB adapter cable to connect R&S®FSH-Z14/R&S®FSH-Z44 to the		ne K&S°ZNH	1145.5909.02
OSB adapter cable to connect R&S*FSH-214/R&S*FSH-244 to the R&S®ZNH, length: 1.8 m	R&S*FSH-Z144		1145.5909.02
R&S®NRP-Zxx power sensors require the following adapter cal	ala far anaratian an t	ha Dec®ZNU	
	R&S®NRP-Z4	THE KOS ZINT	1146.8001.02
USB adapter cable (passive), to connect R&S®NRP-Zxx to the	R&S*NRP-Z4		1140.6001.02
R&S®ZNH, length: 2 m	an amanatian an tha D	O C®ZNI I	
R&S®NRP power sensors require the following adapter cable fo		(&5°ZNH	4440 0050 00
USB interface cable, to connect R&S®NRP to the R&S®ZNH,	R&S®NRP-ZKU		1419.0658.03
length: 1.5 m			
Optical power sensors and accessories	R&S®FSH-Z320	0 Hz to 0 CH-	1200 6600 00
RF cable, armored, type N (m) to type N (f) connectors,	κα3°F3H-2320	0 Hz to 8 GHz	1309.6600.00
length: 1 m	R&S®FSH-Z321	0 Hz to 0 CHz	1200 6647 00
RF cable, armored, type N (m) to type N (f) connectors, length: 3 m	K&5°F5H-Z321	0 Hz to 8 GHz	1309.6617.00
	De C®DDL FO	011-4-0011-	4005 4700 50
Attenuator, 50 W, 20 dB, 50 Ω, type N (f) to type N (m)	R&S®RDL50	0 Hz to 6 GHz	1035.1700.52
Attenuator, 100 W, 20 dB, 50 Ω, type N (f) to type N (m)	R&S®RBU100	0 Hz to 2 GHz	1073.8495.20
Attenuator, 100 W, 30 dB, 50 Ω, type N (f) to type N (m)	R&S®RBU100	0 Hz to 2 GHz	1073.8495.30
OEM USB optical power meter (Germanium)	R&S®HA-Z360		1334.5162.00
OEM USB optical power meter (filtered InGaAs)	R&S®HA-Z361		1334.5179.00
SC adapter for optical power meter	R&S®HA-Z362		1334.5185.00
LC adapter for optical power meter	R&S®HA-Z363		1334.5191.00
2.5 mm universal adapter for optical power meter	R&S®HA-Z364		1334.5204.00
1.25 mm universal adapter for optical power meter	R&S®HA-Z365		1334.5210.00
Patch cord SC-LC SM, SX, length: 1 m	R&S®HA-Z366		1334.5227.00
Patch cord SC-SC SM, SX, length: 1 m	R&S®HA-Z367		1334.5233.00
Recommended extras			T
Battery charger for R&S®HA-Z306 ⁵	R&S®HA-Z303		1321.1328.02
Lithium-ion battery pack, 6.4 Ah	R&S®HA-Z306		1321.1334.02
Spare power supply, incl. mains plug for EU, GB, US, AUS, CH	R&S®HA-Z301		1321.1386.02
Car adapter	R&S®HA-Z302		1321.1340.02
Carrying holster	R&S®HA-Z322		1321.1370.02
Rainproof carrying holster	R&S®HA-Z322		1321.1370.03
Soft carrying bag	R&S®HA-Z220		1309.6175.00
Hardcase	R&S®HA-Z321		1321.1357.02
Hard shell protective carrying case	R&S®RTH-Z4		1326.2774.02
Spare USB cable	R&S®HA-Z211		1309.6169.00
Spare Ethernet cable	R&S®HA-Z210		1309.6152.00
GPS receiver	R&S®HA-Z340		1321.1392.02
Matching pad, 50/75 Ω, L section	R&S®RAM		0358.5414.02
Matching pad, 50/75 Ω , series resistor 25 Ω	R&S®RAZ		0358.5714.02
Matching pad, 50/75 Ω, L section, type N to BNC	R&S®FSH-Z38		1300.7740.02
Adapter type N (m) to BNC (f)			0118.2812.00
Adapter type N (m) to type N (m)			0092.6581.00
Adapter type N (m) to SMA (f)			4012.5837.00
Adapter type N (m) to 7/16 (f)			3530.6646.00
Adapter type N (m) to 7/16 (m)			3530.6630.00
Adapter type N (m) to FME (f)			4048.9790.00
Adapter BNC (m) to banana (f)			0017.6742.00

⁵ The battery charger is dedicated for charging an additional battery outside the instrument. The battery can be charged via the instrument as well.

Warranty		
Base unit		3 years
All other items ⁶		1 year
Options		
Extended warranty, one year	R&S®WE1	Please contact your local
Extended warranty, two years	R&S®WE2	Rohde & Schwarz sales
Extended warranty with calibration coverage, one year	R&S®CW1	office.
Extended warranty with calibration coverage, two years	R&S®CW2	
Extended warranty with accredited calibration coverage, one year	R&S®AW1	
Extended warranty with accredited calibration coverage, two years	R&S®AW2	

Extended warranty with a term of one and two years (WE1 and WE2)

Repairs carried out during the contract term are free of charge 7. Necessary calibration and adjustments carried out during repairs are also covered.

Extended warranty with calibration coverage (CW1 and CW2)

Enhance your extended warranty by adding calibration coverage at a package price. This package ensures that your Rohde & Schwarz product is regularly calibrated, inspected and maintained during the term of the contract. It includes all repairs ⁷ and calibration at the recommended intervals as well as any calibration carried out during repairs or option upgrades.

Extended warranty with accredited calibration (AW1 and AW2)

Enhance your extended warranty by adding accredited calibration coverage at a package price. This package ensures that your Rohde & Schwarz product is regularly calibrated under accreditation, inspected and maintained during the term of the contract. It includes all repairs ⁷ and accredited calibration at the recommended intervals as well as any accredited calibration carried out during repairs or option upgrades.

⁶ For options that are installed, the remaining base unit warranty applies if longer than 1 year. Exception: all batteries have a 1 year warranty.

⁷ Excluding defects caused by incorrect operation or handling and force majeure. Wear-and-tear parts are not included.

Service that adds value

- ➤ Worldwide

- Local and personalized
 Customized and flexible
 Uncompromising quality
 Long-term dependability

Rohde & Schwarz

The Rohde & Schwarz electronics group offers innovative solutions in the following business fields: test and measurement, broadcast and media, secure communications, cybersecurity, monitoring and network testing. Founded more than 80 years ago, the independent company which is headquartered in Munich, Germany, has an extensive sales and service network with locations in more than 70 countries.

www.rohde-schwarz.com

Sustainable product design

- ► Environmental compatibility and eco-footprint
- ► Energy efficiency and low emissions
- ► Longevity and optimized total cost of ownership

Certified Quality Management ISO 9001

Certified Environmental Management ISO 14001

Rohde & Schwarz training

www.training.rohde-schwarz.com

Rohde & Schwarz customer support

www.rohde-schwarz.com/support



